Occurrence of abnormal echinoderms from the intertidal zone of Saurashtra coast, Gujarat, India

HITISHA BAROLIYA, RAHUL KUNDU*

Department of Biosciences Saurashtra University Rajkot-360005, Gujarat INDIA

Abstract: - Present communication is about occurrence of abnormal echinoderms in an intertidal area of the Saurashtra coastline of Gujarat state. Specimens of abnormal echinoderms were collected from the intertidal zones of Okha (22° 28′ N, 69° 40′ E), Veraval (20° 55′ N, 70° 20′ E) and Diu (20° 42′ N, 70° 53′ E) of Saurashtra coastline. Three abnormal echinoderms were noted from the intertidal area. Among them two were asteroids species, Echinaster purpuresus and Aquilonastra sp. and one was ophiuroid specie Amphipholis squamata. Primary observations of abnormal echinoderms occurrence are described. A. squamata is the commonly observed species along the Indian coastline but its abnormal four arm form is the first-time record from the Gujarat coastline. In present study we observed four arm E. purpuresus. All these echinoderm species in abnormal form was observed from the intertidal region. The previous records of all abnormal echinoderms species from India were collected from the subtidal zones. It is believed that environmental conditions, habitat structure, pollution are the key factors to induce an abnormal form.

Keywords: - Echinoderms, intertidal, abnormal, Saurashtra coast

1 Introduction

Echinoderms consist of a significant group of marine organisms which involve sea star, feather star, brittle star, basket star, sand dollar, sea urchin and sea cucumber. Echinoderms are the evolved invertebrate with primitive characters such as radial symmetry, regeneration, autotomy, and asexual reproduction Pentamerism is the basic characteristic of echinoderms [2]. Difference in a pentameric structure is a rare phenomenon in a 5-armed echinoderm [3]. In echinoderms, for holothurians and echinoids pentamerism rays or ambulacra seems to be a fixed attribute but in case of ophiuroids and asteroids is not so definitely fixed [4]. Most of the echinoderms has generally five arms, more or less than five arm individuals consider as abnormal [5]. Arms breakdown also

occur due to autotomy or injury specially when they are in agitated, some of redevelop the lost arm and in this process extra number of arms Globally, largest record formed [1]. occurrences of abnormal sea stars have been reported from India, 13 species (Table 1) of sea star noted as abnormal form [6]. Apart from India only few reports found on the occurrence of abnormal echinoderms. Cosmopolitan echinoderm species Amphipholis squamata found in an abnormal form [3]. Abnormal ray formation noted in Protoreaster nodosus from Indo-Pacific region [7] and in Archaster angulatus from the Indian Ocean and western Pacific [8]. The present study describes occurrence of abnormal forms of echinoderms along the Saurashtra coastline of Gujarat state.

2 Material & method

Intertidal echinoderm diversity survey was conduct at Saurashtra coastline of Gujarat state during low tide period. During the field survey, Abnormal echinoderms Sample were collected from the intertidal zone of the Okha (22° 28′ N, 69° 40′ E), Veraval (20° 55′ N, 70° 20′ E) and Diu (20° 42′ N, 70° 53′ E) coast of Saurashtra coastline (Fig.1). Filed photography of live specimens were done by Nikon- W300 waterproof underwater digital camera and iPhone 5S camera. Voucher specimens of were collected and preserved in 5% formalin. Specimens were identified using the monograph of shallow water Indo-West Pacific echinoderms [9].

3 Result

Taxonomic position of the recorded abnormal echinoderms.

Echinaster purpuresus

Phylum: Echinodermata

Subphylum : Asterozoa

Class : Asteroidea

Superorder : Spinulosacea

Order : Spinulosida

Family : Echinasteridae

Genus : Echinaster

Species : Echinaster purpuresus

Aquilonastra sp.

Phylum : Echinodermata

Subphylum: Asterozoa

Class : Asteroidea

Superorder : Valvataacea

Order : Valvatida

Family : Asterinidae

Genus : Aquilonastra

Species : Aquilonastra sp.

Amphipholis squamata

Phylum : Echinodermata

Subphylum: Asterozoa

Class : Ophiuroidea

Superorder : Ophintegrida

Order : Amphilepidida

Family : Amphiuridae

Genus : Amphipholis

Species : Amphipholis squamata

During the diversity assessment of intertidal Echinoderms from different places of the Saurashtra coastline, we observed three Echinoderms species in abnormal form (Table 2). Amongst them two were asteroids species, Echinaster purpuresus and Aquilonastra sp. and one was ophiuroid specie Amphipholis squamata. E. purpuresus restricted to Okha, Aquilonastra sp. and A. squamata were observed from various localities of Saurashtra coastline but the rare abnormal form of Aquilonastra sp. observed at Diu and A. squamata at Veraval. Among these three species, E. purpuresus was found with two different forms. One had four arm rays instead of five and another one had irregular unusual pattern of arm rays (Fig.2). Aquilonastra sp. found with bifurcation in single arm near to tip portion (Fig.3). A. squamata observed with only four arms instead of five and disc shape was square instead of round (Fig.4). E. purpuresus with four arms observed only once but the irregular unusual form observed several times. However, abnormal forms of Aquilonastra sp. and A. squamata only observed once. Both these species A. squamata and in E. purpuresus clearly

lack of penatmeism, while, *Aquilonastra* sp. had pentameric structure with five arms but one with bifurcated tip. Occurrence of abnormality is a rare and inheritable phenomenon. Abnormality might be due to environmental perturbations on the metamorphosis of larvae or unusual redevelopment of arms [3-4].

4 Discussion

Present description is about occurrence of abnormal echinoderms in an intertidal area of the Saurashtra coastline of Gujarat state. Primary observation of abnormal echinoderms occurrence described. All these three echinoderm species as in an abnormal form is the first time noted from the Gujarat. Among these echinoderms, A. squamata is the commonly observed species along the Indian coastline but its abnormal four arm form is the first-time record from the Gujarat coastline. Six-armed *E. purpuresus* recorded from Nancowry (Nicobar) and noted unequal arms pattern in E. purpuresus due to regeneration process [1]. In present study, we observed four arm E. purpuresus. Salinity stress might induce abnormal metamorphosis in asteroids species [10-11] while as A. squamata survive in broad range of salinity [12]. Morphological abnormalities existence is lesser advantageous for individual's survival and this occurrence of abnormalities can be an indicator of environmental effects [13]. Teratological incomplete development leads to three or four arms formations during the metamorphosis, which was constant observations in Patiria miniata [10,14], Asterina gibbosa [15] and Echinaster spinulosus [16]. Very few literatures were available which supports abnormal ray or ambulacral formation in asteroids. Among them, one was about arm split direction, if arm split vertical direction, a dual consequence producing a distally forked arm [17] and partial cuts of disc usually heal or sometimes a greater number of arms raised instead of usual ones [18].

5 Conclusions

Three abnormal echinoderms species from the intertidal area of Saurashtra coast are observed for the first time from Gujarat state of India. In present study, all these abnormal echinoderm species were observed at the intertidal region. Intertidal habitats have extreme environmental condition compared to subtidal zones. That is a rare sighting of abnormal forms in the intertidal region which has no previous reports. Previous records of all abnormal echinoderms species from India were collected from the subtidal zones. The environmental conditions, habitat structure, pollution are the key factors to induce an abnormal form. More research is desirable in a particular aspect such as climate condition, habitat structure, environmental effect, and regeneration pattern of arms in the echinoderm species. There is also a need of molecular approach for supportive data of occurrence of abnormality in echinoderms.

Acknowledgment

Authors are thankful to Department of Bioscience, Rajkot for supporting this study through its fieldwork fund provided by Saurashtra University and for the SHODH research fellowship awarded to the author.

Conflict of Interest Statement

The authors declare that they have no conflict of interest.

Author's contribution

Both the authors are contributed equally for a manuscript.

References

- [1] James D. B., Abnormal asteroids from the seas around India, *Mar Fish Infor Ser Tech Exten Ser*, 1999, 159: 21-22.
- [2] Peterson K. J., Cameron R. A, Davidson E. H., Bilaterian Origins: Significance of New Experimental Observations, *Developmental Biology*, vol. 219, no. 1, 2000, pp. 1-17.
- [3] Dupnot S. & Mallefet J., Abnormal forms in the brittle-star Amphipholis squamata: a field study, *Journal of the Marine Biological Association of the United Kingdom*, Cambridge, 2002, 82:491-493.
- [4] Hotchkiss F. H., On the number of rays in starfish, *American zoologist*, 40, 2000, 340-354.
- [5] Hotchkiss F. H., Case studies in the teratology of starfish, *Proceedings of the Academy of Natural Sciences of Philadelphia*,1979,131: 139-157.
- [6] Galván-Villa C. M. & Solís-Marín F. A., Population size structure and abnormalities in the number of rays of the Sea Star *Pentaceraster cumingi* (Valvatida: Oreasteridae) in Bahía Chamela, Mexican Pacific, *Revista de Biología Tropical*, 69(1),2021, 262-273.
- [7] Chim C. K., & Tan K. S., Recognition of individual knobby sea stars *Protoreaster* nodosus (L., 1758) using aboral Surface characteristics, *Journal of Experimental* Marine Biology and Ecology, 430,2012,48-55
- [8] Keesing J. K., Population size structure, growth, arm number and damage in the sea star *Archaster angulatus* Müller and Troschel, 1842 (Echinodermata: Asteroidea), *Invertebrate Reproduction & Development*, 61(2), 2017, 119-127.
- [9] Clark A. M. & Rowe F. E. W., Monograph of shallow water Indo-West pacific Echinoderms, London: British Museum Nat His 1-238, 1971.
- [10] Watts S.A., Scheibling R.E., Marsh A.G., & McClintock J.B., Induction of aberrant ray numbers in *Echinaster* sp. (Echinodermata:

- Asteroidea) by high salinity. *Florida Scientist*, 46(2), 1983,125-128.
- [11] Marsh A. G., S. A. Watts, C. P. Chen, and J. B. McClintock, The effect of high salinity on development, mortality, and ray number of *Echinaster spinulosus* (Echinodermata: Asteroidea) at different developmental stages. *Comp. Biochem Physiol*, 1986, 83A:229–232.
- [12] Deheyn D., Mallefet J., Jangoux M., Evidence of seasonal variation in bioluminescence of Amphipholis squamata (Ophiuroidea, Echinodermata): effects of environmental factors, *J Exp Mar Biol Ecol*, Mar 15,2000, 245(2):245-264.
- [13] Jangoux M., Diseases of Echinodermata. IV. Structural abnormalities and general considerations on biotic diseases, *Diseases of Aquatic Organisms*, *3*, 1987, 221-229.
- [14] Marsh L. M., Echinoderms, Part VI Faunal Surveys of the Rowley Shoals, Scott Reef and Seringapatam Reef, northwestern Australia, ed. P.F. Berry, Rec. West. Aust. Mus., 1986, Suppl. No. 25:63-74.
- [15] Allain J. Y., Une petite population d' Asterina gibbosa (Pennant) (Echinodermata, Asteroidea) tétramère, à Dinard. *Bull Soc. Scient*, Bretagne, 47133-135, Aust. Mus. Suppl, No. 25, 1972, 63-74.
- [16] Clark K. E., The roles of heredity, osmotic stress and regeneration in non-pentamerous symmetry in Patiria miniata (Asteroidea), In: Burke, R. D.; Mladenov, P. V.; Lambert, P.; Parsley, R.L. (Ed.). *Echinoderm Biology*. Rotterdam: Balkema, 792, 1988.
- [17] Hyman L. H., Echinodermata the coelomate Bilateria. In: The Invertebrates (4th edn.), McGraw Hill, New York, 1955.
- [18] King H. D., Further studies on regeneration in *Asterias vulgaris*, *Arch Entw Atech Org*, 1900, 9: 724-737.
- [19] Maheswaran M. L., Narendran R., Yosuva M., & Gunalan B., Occurrence of abnormal starfish from Olaikuda in Rameswaran Islands, southeast coast of India, *International Journal of Fisheries and Aquatic Studies*, 3(1), 2015, 415-418.
- [20] Prabhu K., & Bragadeeswaran S., Occurrence of abnormal starfish *Astropecten indicus*

- (Doderlein, 1888) (Echinodermata: Astroidea) along Southeast coast of India, *Biotemas*, 25(4), 2012,293-296.
- [21] Chamundeeswari K., Saranya S., Shanker S., Varadharajan D., & Rajagopal S., New occurrence of abnormal sea star, *Astropecten indicus* from Mudasalodai, southeast coast of India, *Cell & Developmental Biology*, 2(2), 2013, 1000116.
- [22] Lawrence J. L, Cobb J. C., Herrera J. C., Duran-Gonzalez A., Solis-Marin F-A., Morphological comparison of *Astropecten cingulatus* and a new species of *Astropecten* (Paxillosida, Astropectinidae) from the Gulf of Mexico, *Zootaxa*, 2018, 4407(1): 86-100.
- [23] Fisher W. K., Unusual abnormalities in seastars. *Journal of the Washington Academy of Sciences*, 35(9), 1945, 296-298.

- [24] Shanker S., & Vijayanand P., Abnormal starfish, *Pentaceraster regulus* from Thondi, east coast of India, *Cell and Developmental Biology*, *3*,2014, 135.
- [25] Chelladurai G., Balakrishnan S., Jayanthi G., Ajeesh- Kumar K., & Mohanraj J., Report on the occurrence of abnormal four-armed red-knobbed starfish *Protoreaster linckii* (Echinodermata: Astroidea), Tuticorin coast, south-east coast of India, *Marine Biodiversity Records*, 8, 2015, 1-4.
- [26] Chelladurai G. & Doss A., Peculiar star fish Protoreaster linckii (Echinodermata: Astroidea) from Tuticorin coastal water, Gulf of Mannar, *Oceanography & Fisheries*, 1(2),2016,555559.

Table 1. List of the previously recorded abnormal echinoderm species from India (Galván-Villa, C.M., & Solís-Marín, F.A., 2021).

Sr. no.	Species name	Refences
1	Anthenea pentagonula	[19]
2	Asterina lorioli	[1]
3	Astropecten indicus	[1,20-21]
4	A. karankawai	[22]
5	Echinaster purpureus	[1]
6	Goniodiscaster vallei	[19]
7	Linckia laevigata	[1]
8	L. multifora	[1,19]
9	L. columbiae	[23]
10	Nardoa galatheae	[1]
11	Pentaceraster regulus	[1, 24]
12	Pisaster ochraceus	[23]
13	Protoreaster linckii	[1,25-26]

Table 2. List of recorded abnormal echinoderms during present study.

Sr. no.	Class	Family	Species name
1.	Asteroidea	Echinasteridae	Echinaster purpuresus
2.	risteroraca	Asterinidae	Aquilonastra sp.
3.	Ophiuroidea	Amphiuridae	Amphipholis squamata.

ISSN: 2367-9085 71 Volume 6, 2021



Fig.1 Map of the study area (Courtesy Google earth).




Fig.2 A- Normal form of *Echinaster purpuresus*, B- Abnormal *E. purpuresus* with four arms, C- Unusual arm development structure of *E. purpuresus* (photo taken by Zalak sabapara).




Fig.3 A- Normal form of Aquilonastra sp., B- Abnormal Aquilonastra sp. with bifurcate tip.




Fig.4 A- Normal form of Amphipholis squamata, B- Abnormal A. Squamata with four arms.